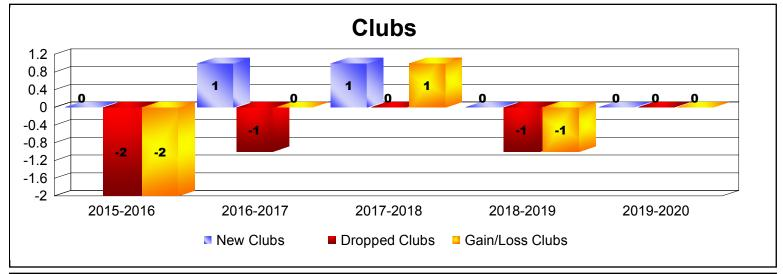
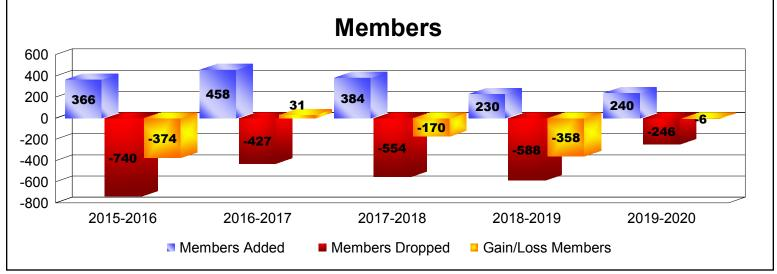
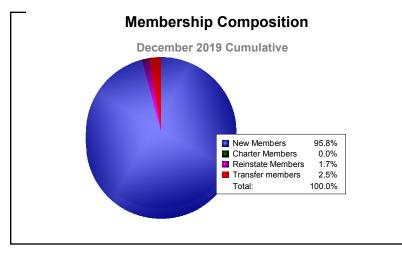
District 334 D

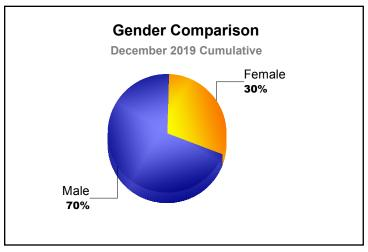
As of December 2019 Cumulative

Year	New Clubs	Dropped Clubs	Gain/ Loss Clubs	New Members	Charter Members	Reinstate Members	Transfer Members	Total Member Added	Total Members Dropped	Gain/ Loss Members
2015-2016	0	-2	-2	359	0	6	1	366	-740	-374
2016-2017	1	-1	0	417	28	9	4	458	-427	31
2017-2018	1	0	1	357	21	2	4	384	-554	-170
2018-2019	0	-1	-1	226	0	3	1	230	-588	-358
2019-2020	0	0	0	230	0	4	6	240	-246	-6
Average	0	-1	0	318	10	5	3	336	-511	-175









MBR0065 Page 1 of 1 1/6/2020 4:33:26AM